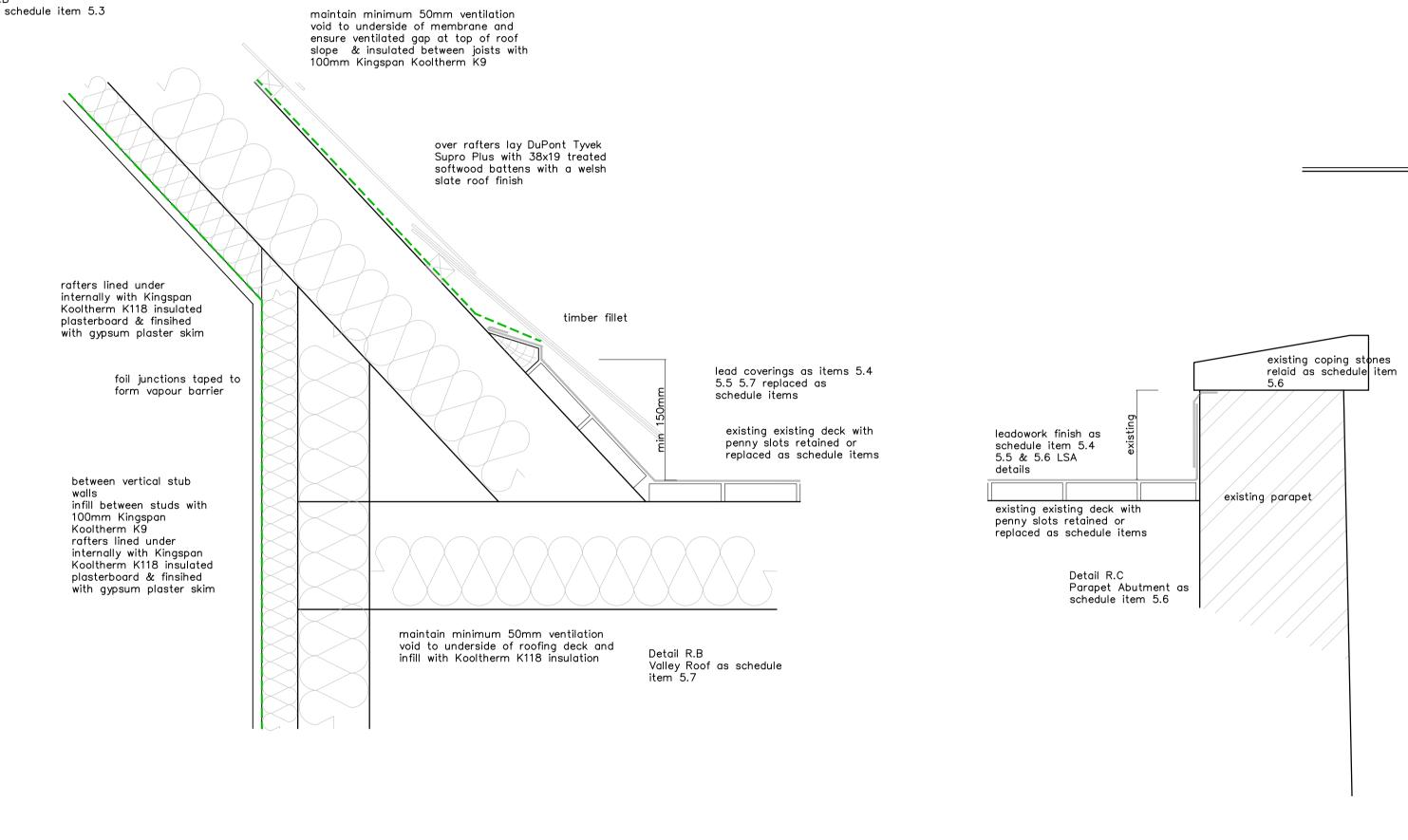
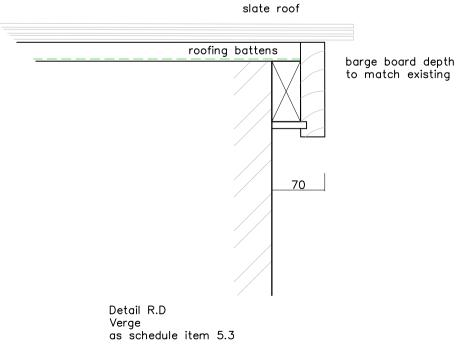
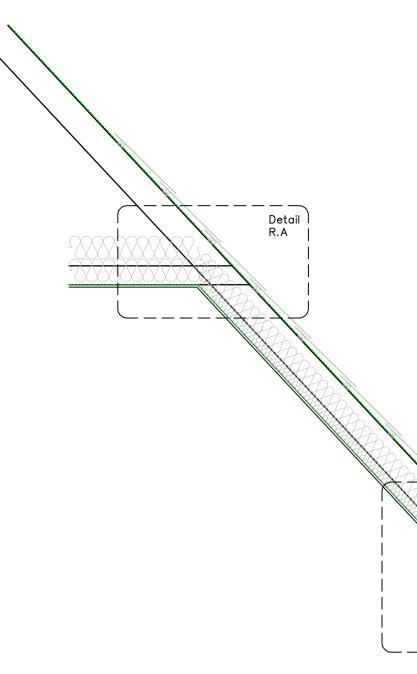


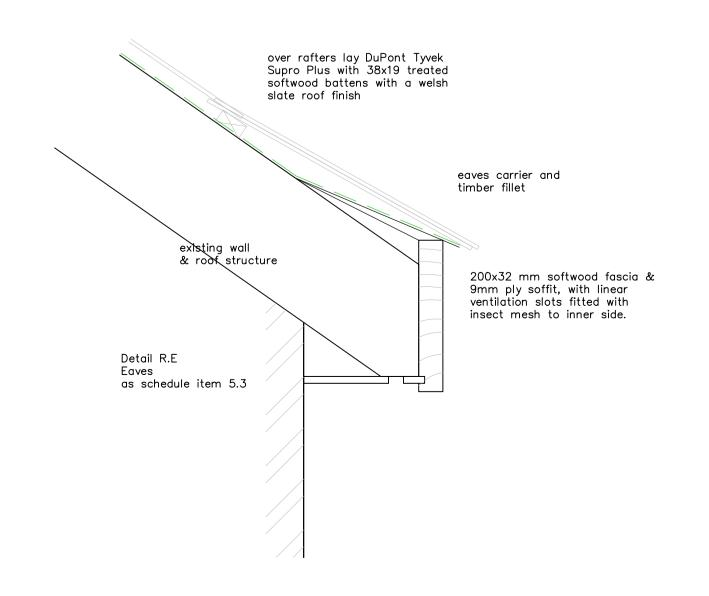
Detail R.B Roof as schedule item 5.3

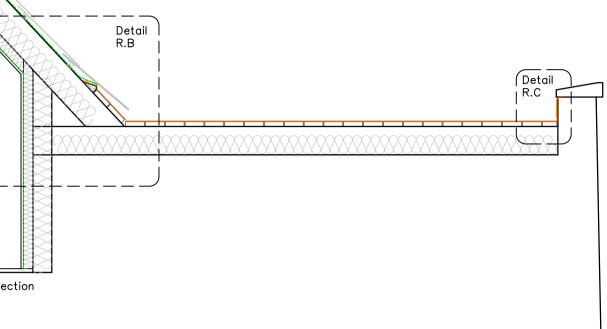






Typical Roof & Parapet/Vallet Section 1:20





	0m	1m	2m	3m	
	scale	1:100			
	de e evie ti e e				
revision	description				

date

Client:		
LW Developme	ents	
Job Title:		
Northaw House	Э	
Drawing Title:		
Proposed Roo	fing Details	
Scale:	Drawn By:	Date:
1:5 1:20 A1	LS	August 2022
Job Number:	Drawing Number:	Status:
6717	42	Construction
whitwo	orth	
	hartered Building Surveyors nham St Genevieve, Bur	s ry St Edmunds, IP28 6TS

01284 760421 info@whitworth.co.uk www.whitworth.co.uk NOTE:

Do not scale from this drawing except for the purposes of planning. Confirm all dimensions on site. Refer any discrepancies to the Architect before work is put in hand. Read this drawing in conjunction with the relevant sections of the specification, schedule of works and other drawings.

This drawing is copyright of whitworth.